

Waterproof Keypad

NMEA2000 IPX7

The CZone Waterproof Keypad range features dimmable RGB circuit backlighting in a robust IPX7 waterproof enclosure and is available in portrait and landscape orientations.

Simplify dashboard installations by removing wiring clutter with a single network cable. Front mount installation with a single 2 1/16" (52mm) holesaw, or rear mount to achieve a flat mount glass dash style look. Keypads ship with a standard label sheet for personalised circuit labeling and come in 6 or 12 way options.



Features & Benefits

- » IPX7 submersible
- » Circuit in operation LED's with blown fuse fault indication
- » Dimmable RGB circuit backlighting
- » Low profile with 3 mounting options front, rear and flush mount
- » Easy hole saw installation with single plug connection

Circuit Labeling

- » Keypads ship with a standard label set.
- » Install appropriate circuit label for each button.
- » Label set contains 60 of the most common circuit labels.

Custom Labeling

- » Keypads can be ordered with custom overlay graphics.
- » Customer to provide required graphics.
- » Pricing available on request.

Sno	CITI	63	HΛ	ne
Spe	CIII	Ca	uv	шо

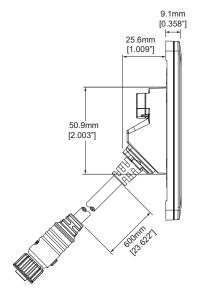
Weight	6 Way : 115g (0.25lbs) / 12 Way 155g (0.34lbs)		
Power consumption max	6 Way : 56mA / 12 Way : 95mA		
Power consumption standby	1.8mA		
NMEA2000 connectivity	1 x CAN Micro-C port		
Warranty period	2 years		
Operating temperature range	-15C to +55C (-5F to +131F)		
Storage temperature range	-40C to +85C (-40F to +185F)		
6 Way dimensions W x H x D	77 x 107 x 32mm (3.03 x 4.21 x 1.26")		
12 Way dimensions W x H x D	77 x 182 x 32mm (3.03 x 7.16 x 1.26")		
Mounting type	Front and rear mount		
Ingress protection	IPX7		
Compliance	CE, ABYC, NMEA, ISO8846/SAEJ1171 Ignition Protected		
Backlight color	RGB LED with dimming		
Supply voltage	9-16V via CAN		
Interface	Tactile Dome / Keypad		

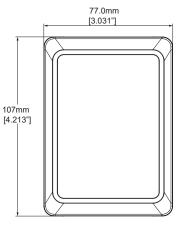
Page 1 of 2 Waterproof Keypad | www.czone.net Version 2.0

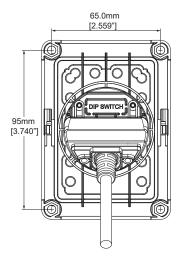


6 Way Dimensions

Note: Rotate anti-clockwise for landscape installation



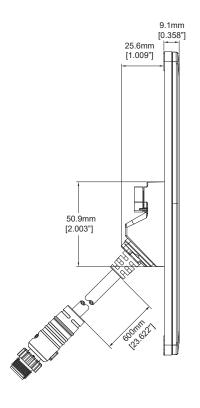


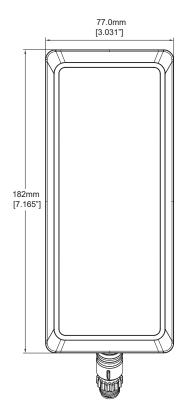


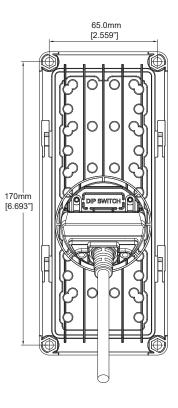


12 Way Dimensions

Note: Rotate anti-clockwise for landscape installation









Part Numbers		
80-911-0162-00	CZONE WPROOF KEYPAD 3x2 LSCAPE	
80-911-0163-00	CZONE WPROOF KEYPAD 2x3 PORTRAIT	
80-911-0164-00	CZONE WPROOF KEYPAD 2X6 PORTRAIT	
80-911-0165-00	CZONE WPROOF KEYPAD 6X2 LSCAPE	

Page 2 of 2 Waterproof Keypad | www.czone.net Version 2.0